Adani TEAM Welcomes All Delegates







Adani Ports & Special Economic Zone Limited

Partners in progress









Adani Group – India's Leading Infrastructure Conglomerate







Adani Enterprises

- Largest importer & trader of Coal in India
- Mining operations in India, Indonesia & development in Australia
- Market Cap: US\$ 3.76Billion

Adani Ports & SEZ

- Largest Commercial Port developer & operator in India
- Integrated logistics player with SEZ Advantage
- Market Cap: US\$ 13.33Billion

Adani Power

- Largest private sector
 Power producer (10,480 MW)
- Market Cap: US\$ 2.0 Billion

Adani Transmission

- Largest private sector
 transmission co. (5000 Km)
- Market Cap: US\$ 3.63Billion

Integrated, Independent Business Model with Leadership Across Businesses



2017 World GDP

| SI.n | Country | GDP (in Trillion USD) |
|------|---------|--------------------------|
| 1 | USA | 19.41 |
| 2 | China | 11.79 |
| 3 | Japan | 4.84 |
| 4 | Germany | 3.44 |
| 5 | UK | 2.5 |
| 6 | India | 2.45 |
| 7 | France | 2.42 |
| 8 | Brazil | 2.14 |
| 9 | Italy | 1.8 |
| 10 | Canada | 1.6 |
| | Total | 52.39 |

TOP 10 COUNTRIES CONSTITUTES 64 %

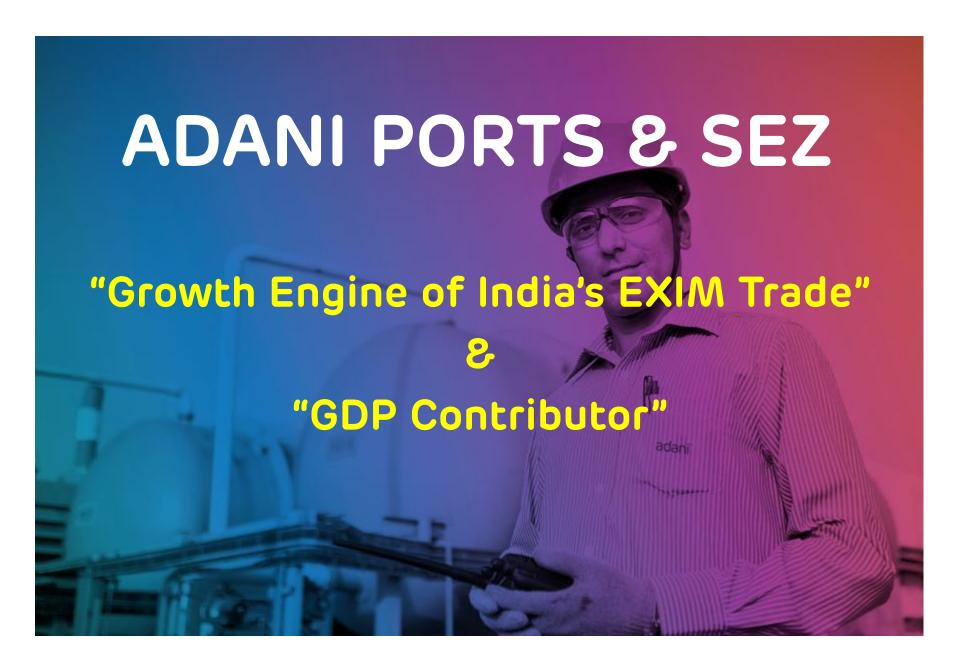


India's EXIM Trade Growth

| Trade/Year | 2013-14 | 2014-15 | 2015-16 | 2016-17 | 2017-18 Estimate |
|--------------------|---------|---------|---------|---------|---------------------|
| Exports (\$Bn) | 312 | 309 | 261 | 302 | 300 |
| Growth YOY(%) | 5 | (1) | (16) | 16 | 0 |
| Imports (\$Bn) | 450 | 347 | 380 | 402 | 452 |
| Growth YOY(%) | (8) | (23) | 10 | 6 | 12% |
| Total Trade (\$Bn) | 762 | 757 | 641 | 704 | 752 |
| Growth YOY (%) | (3.6) | (1) | (15) | 9 | 7 |

Trade Value \$1.0 Trillion by 2020



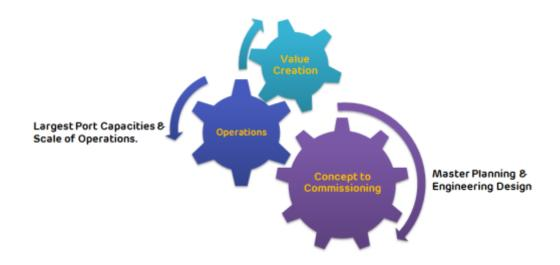




Adani Ports & Special Economic Zone Limited

21st Century Port in India

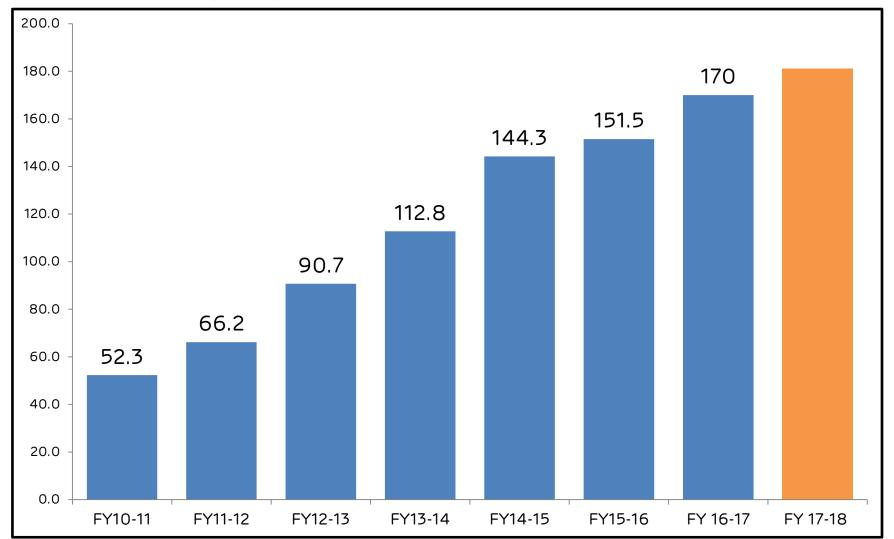
370+ Million Tons Capacity Ports in India





Adani Ports and SEZ

Growth of APSEZ (all Ports)





Sustainable Cargo Growth in Container

• APSEZ container business is having **Joint Venture with world's largest shipping lines** like MSC & CMA CGM.

 JV Model in container business ensures sustainable volume growth of 15% to 20% in coming years.





Crude Oil @ Single Point Mooring

- Two single point mooring with 40 Million MT capacity per annum ensures fixed volume.
- Two tank farms, **IOCL & HMEL** are placed in SEZ, for crude transportation from mundra to Panipat (Hariyana) & Bhatinda(Punjab) refineries through pipeline.









Thinking Big for India

Adani Ports handle 15% of all india cargo.



India's Largest port - 4 times faster than Industry average

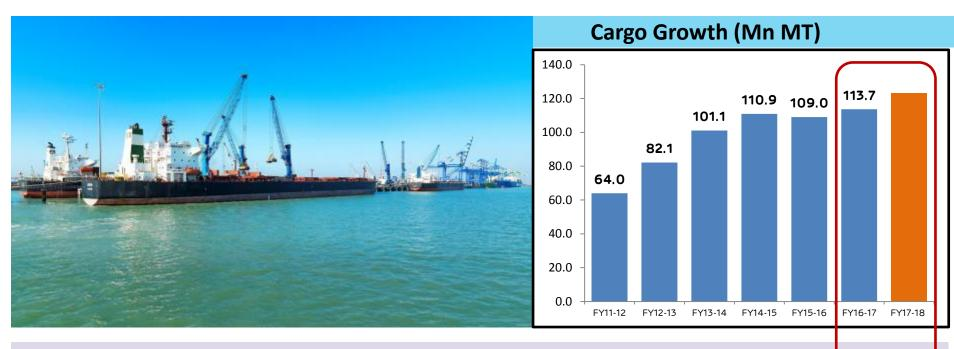
Adani Ports links 300 + GLOBAL PORTS

| Sectors | No of Services | Service Names | |
|---------------|----------------|--|--|
| Europe & Med | 7 | IPAK/EPIC, ME1, IOS, HIMEXP,AME,IMEX,ME3 | |
| Far East | 13 | CPX, PMX, AGI, FALCON, FM3, CISC,CI2, AIS,PM2,GALEX,MD1,TCX,ACS | |
| Africa | 6 | MIDAS,SAF, AMI, MESAWA,MAWINGU EXPRESS, CHEETAH | |
| Gulf & IOI | 11 | AGIS, ASX,IGI,IGS,ISC, SMILE, GALEX, NOUEXP, PIX2,SAFR,CCG | |
| ISC | 1 | IBS | |
| US East Coast | 4 | INDUS,INDAMEX,CML&SLL SHUTTLE,CIX | |
| Red Sea | 1 | RGS | |
| Coastal | 7 | Indian Coastal | |
| Total | 50 | | |



Mundra Port - India's Maritime Masterpiece

Mundra Port is the largest port and Port based multi product SEZ in India

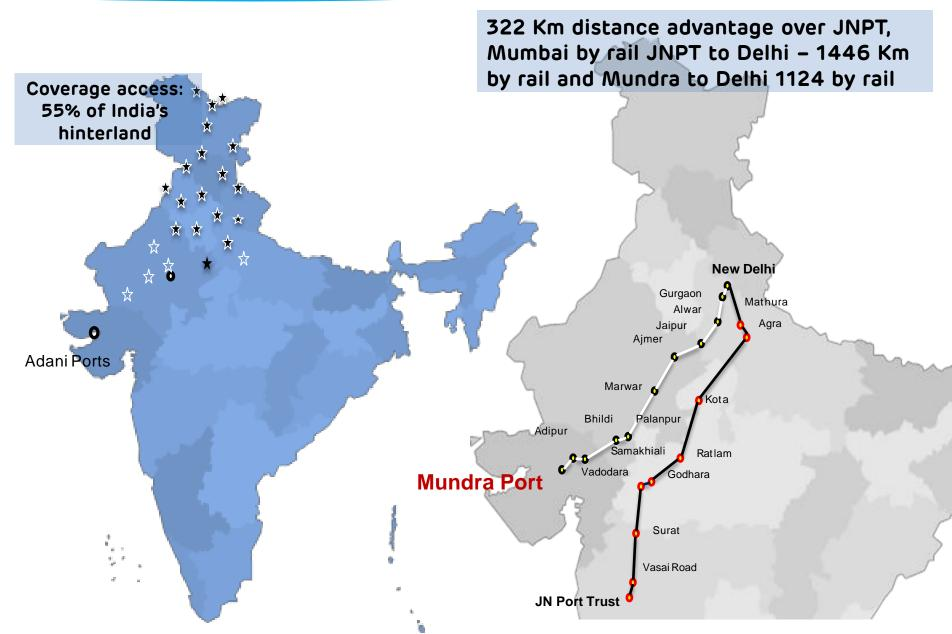


- Natural Gateway to Northern and Western Hinterland of India.
- Deep draft Port for World largest vessels
- Well connected Port Rail, Road, Air and Pipeline
- 1st port laid 225 km Pvt. Rail line to National Rail Grid
- 26 Berths + 2 Single Point Mooring : 40 Kms. water front





Mundra Port - Advantage



Overview of Mundra Port Facilities

Mundra presently has a capacity of 228 MMTPA with 26 berths plus two SPMs



CT-182

4 berths - 16 meters draft

Cargo: Containers &

Automobiles



Terminal 1

4 berths - 14 meters

draft

Cargo: Bulk & Liquid



AICTPL (CT -3)

4 berths - 16 meters draft Cargo: Containers



Terminal 2

4 berths - 13 to 16 meters draft Cargo: Bulk, Break Bulk



ACMTPL (CT - 4)

2 berths - 16 meters draft Cargo: Containers



Terminal 3

4 berths - 13 to 16 meters draft Cargo: Bulk, Break Bulk



West Basin

4 berths - 19 meters draft Cargo: Coal



SPM

2 SPMs for VLCC vessels Cargo: Crude



Overview of Mundra Port Specialised Infrastructure

Mundra port has dedicated and specialized infrastructure for handling all types of cargo



Auto Terminal

Pre dispatch capacity 2000 cars, Buffer yard capacity 2000 cars Floating Pontoon



Steel Complex

Automated steel complex - 8 goliath cranes



Liquid Terminal

Automated terminal - 97 tanks, 4.64 Lacs KL



Flotilla

Highly efficient tugs 5 nos. – 55-tonne BP 8 nos. – 70-tonne BP 1 no. – 10-tonne BP



Fertilizer Complex

Automated fertilizer bagging complex.
Capacity 8-10 rakes / day



Dredgers

19-Cutter-suction dredgers, 2-Grab dredger, 1-Trailing suction hopper dredger 1- WIDs



Agri Complex

Agri complex capacity of 2 MMTPA, rake handling facilities




Storage Area

Closed godowns -223,520 Sq. Mtrs Open storage 3,110,154 Sq. Mtrs.



Ongoing Projects - LNG Terminal




LNG Terminal

- Capacity 5Mn tons per annum, expansion 10 Mn tons
- Project on Progress



Ongoing Projects - LPG Terminal



LPG Terminal

- Total Capacity 1.34 Mn tons per annum
- o Target: Dec 2018



World Class Performance



10254 TEUs from single vessel in less than 55 Hrs. - Sep -17. "NATIONAL RECORD""

One of the World's Deepest Container vessel MSC MARIA SAVERIA 16.55Mtr – May - 17





One of the Biggest coal vessel of 1,90,000 MT MV Trust Amity at West Basin – Aug - 16

World Class Performance



Fastest discharge rate of <u>1,64,916 MT</u> from coal vessel MV Marijeannie – May'16

One of the World's Longest Container vessel MSC SINDY 366.67m - Aug'16





921 Container rakes handled in a Month and **41 Container Rakes handled** in a single day – Jan'18



India's Largest SEZ

Adani Special Economic Zone & Free Trade Warehousing Zone

- 15000 Ha for Industrial & Social Development
- India's largest SEZ 8300 Ha for EXIM business
- 200 Ha Free Trade Warehousing Zone



Engineering & Technology



Engineering Highlights

- □ Largest Dredging capabilities in India
 - 21 Mn Cu Mtrs annual dredging capacity 19 dredgers.
- ☐ First Floating Ro-Ro terminal in India
 - Ro-Ro terminal capable operating 24x7 with 6m variation in sea level.
- □ Equipped in handling Complex Cargos
 - Delhi Metro, Heavy Locos, Aircrafts, Wind-turbines
- □ Largest Automated Neem Coating Urea coating facilities
 - Capable handling 35kMT coated urea per day
- □ GPSs across fleet
 - Multi-purpose GPS for all moving machines, including Locos
- □ Water from Air
 - Converting moist air to water















IT and Automations

□ RFId based Fuel Management System

- End to end integration i.e. from receipt to dispersal, and SAP invoicing
- Auto-reconciliation, prevents pilferages

■ Work-Force Management System

- Only Port in India having online system for registrations, approvals, compliance management, Learning management and dash-boards
- e-Clearances for Dry-n-Liquid cargos from Customs
 - Customs gate clearances are online without any hassle to transporter/driver and without any delays/paper-works.
 - e-clearance of SMPT through PCS interface

■ Weighbridge Automation

- Complete governance and controls using technology to avoid pilferages and speedup the process
- Online container documentation
 - Achieved 99% paperless transactions <u>saving 9million+ paper sheets</u> per year, automating 300+ processes
 - Digitization in container documentation, reducing TAT.
- □ School Automation
 - E-class room, to connect school with the World on real time
 - Mobile app to connect parents/teachers, teachers/teachers, teachers/principal.





Operations Automation

1 VMT driven Internal container cargo movement

Digital navigation to internal container movement fleet

Remote Gate Operations

 Gate clearance process through cameras, audio support from remote locations

Berthing aid system

 Improving safety by real time guidance to pilot boat on proximity and velocity

Auto-Position Detection System

 System monitoring the yard cranes location and auto-correction of container position to update TOS.

Real time Liquid Tanks visibility

 Liquid Tank Farm dash board representing the real time status of each tank from operations and safety perspective.

Online container documentation

 Digitization in container documentation, improving road safety avoiding transportation of papers, reducing TAT.









Safety and Security Automation

□ Driver Behavior analysis

- Portable device for external drivers to monitor road-behavior in large campus
- In-built speed, harsh breaking, fast-turning monitoring capabilities thru GPS device fitted in internal fleet

☐ Gensuit – e-Safety Observation Reporting

 Mobile app based connecting people for collection of safety observation, tracking of closure actions

☐ IP based PA system

Safety messages and emergency notification for large area for mass volume.

Biometric based multilayer access control

- Unique identification of individual using biometrics, issuance of smart card for multilayer access control system
- Vehicle access control thru smart card operated barriers

Video management system

- Video analytics for traffic monitoring speed, congestion, people on road
- Perimeter intrusion detection system (@Tuna) based on video analytics/GIS

Online visitor management system

- Advance placement of visitor request
- e-Pass for visitors to avoid paper transactions.



Adani Mundra Port – Advantage

| 1 | 21st Century Infrastructure | World Class |
|---|--|-------------|
| 2 | Seamless Road Connectivity - Trailer Turnaround Time | 45 minutes |
| 3 | Best Rail Connectivity- Rail Turnaround Time | 2.33 hrs. |
| 4 | World Class Port Performance- Vessel Turnaround Time | 22 hours |
| 5 | Distance advantage with National Capital Region | 320+ km |



We are 10,000+ young, dynamic doers working across the globe for a common purpose

Thinking big Doing better

One vision, One team